



Project controlling and billing in WINPACCS Cloud

Michael Bork, mbi GmbH

Workshop

04

SYMPOSIUM 2019



Block II (13:30-14:15)

Project controlling and billing in WINPACCS Cloud

Learn about the new Project controlling and billing function in WINPACCS Cloud. Discover how to create and edit even complex analyses quickly and easily on your screen. You'll be impressed by the variety of information and functions available in the new Project controlling and the wide range of analyses they can produce.

Agenda

- 1. Project controlling basics
- 2. Postings section
- 3. Individual postings
- 4. Analyses section
- 5. Logs section

Project controlling and billing



- The Project controlling feature facilitates project controlling that meets the requirements of development cooperation
- Internal, donor and partner budgets can be set up and plan/actual comparisons performed
- Financial reports can be created to meet the various requirements of donor organisations
- Margin costing can be performed
- Quantity budgets can be drawn up and evaluated
- Diverse options are available for analysing the posting data for project controlling purposes



Basics

Data available in Project controlling

- Project costs and income from Project accounting and Company accounting
- Revenue from Company accounting
- Partner costs and income for information purposes
- Project committed costs (from summer 2020)
- Donor, partner and internal project budgets
- Many other classification information items

Postings functional group



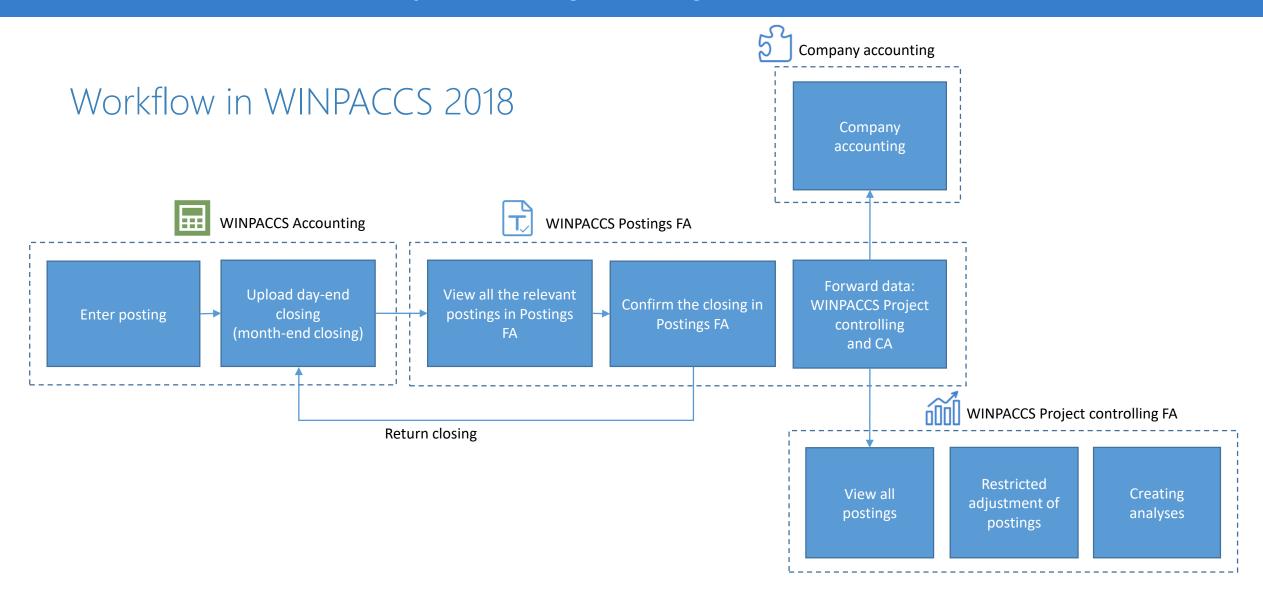
- Contains all the postings of the Project accounting in separate journals
- The data cannot be changed

Project controlling functional group



- Contains all the costs and income from the Project accounting from own and external journals
- Includes costs and income from the Company accounting
- Contains partner costs and income for information purposes
- Changing data is permitted in certain areas

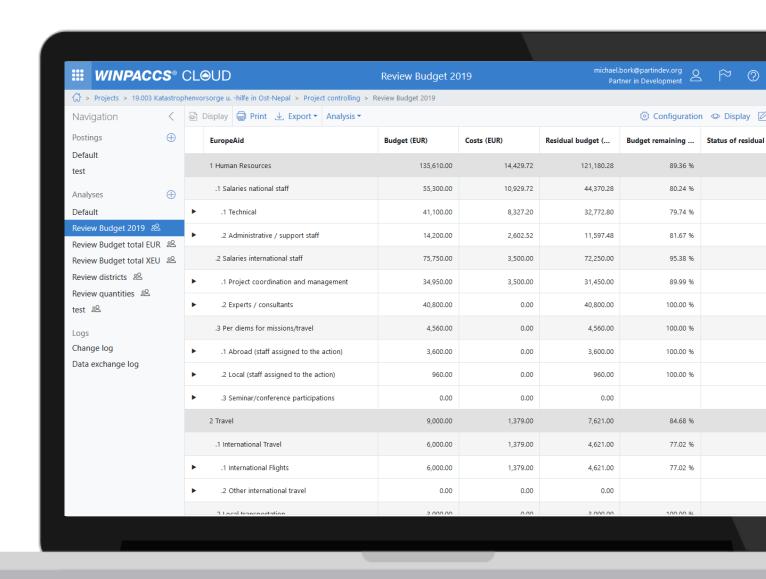
WINPACCS® CLOUD Project controlling and billing in WINPACCS Cloud



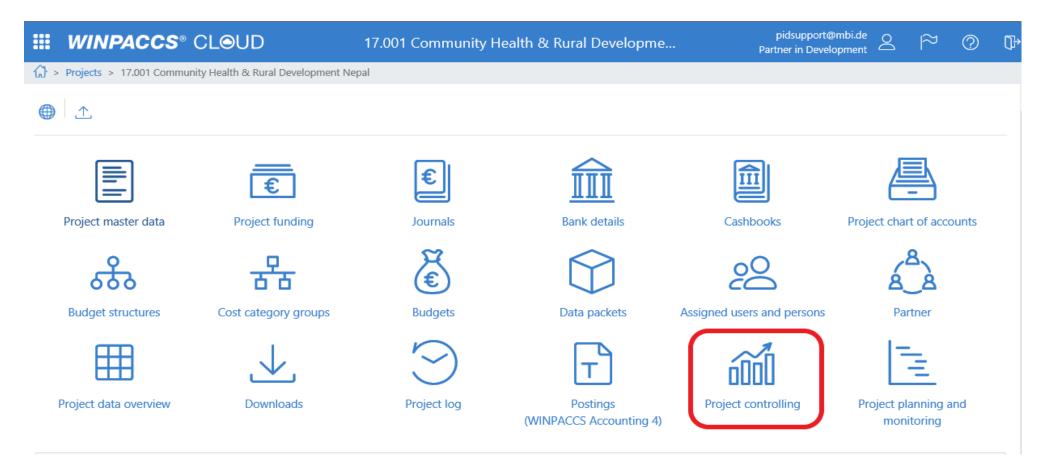
WINPACCS® CLOUD Project controlling and billing in WINPACCS Cloud

Project controlling and billing

Live demo



Starting Project controlling

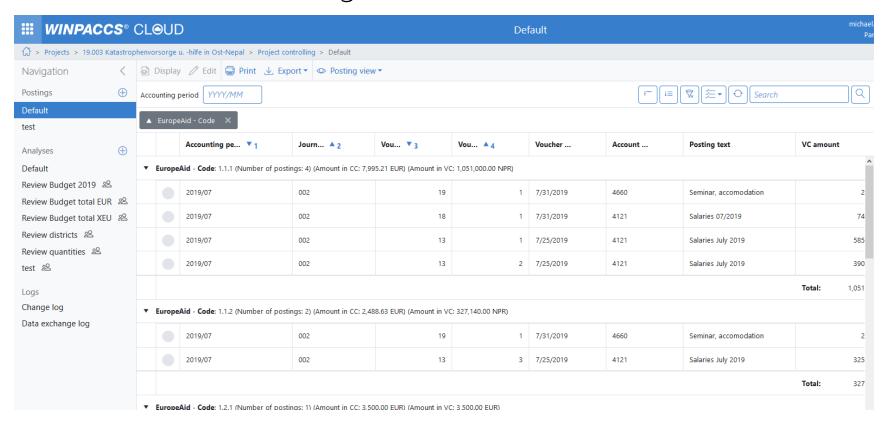




Postings section

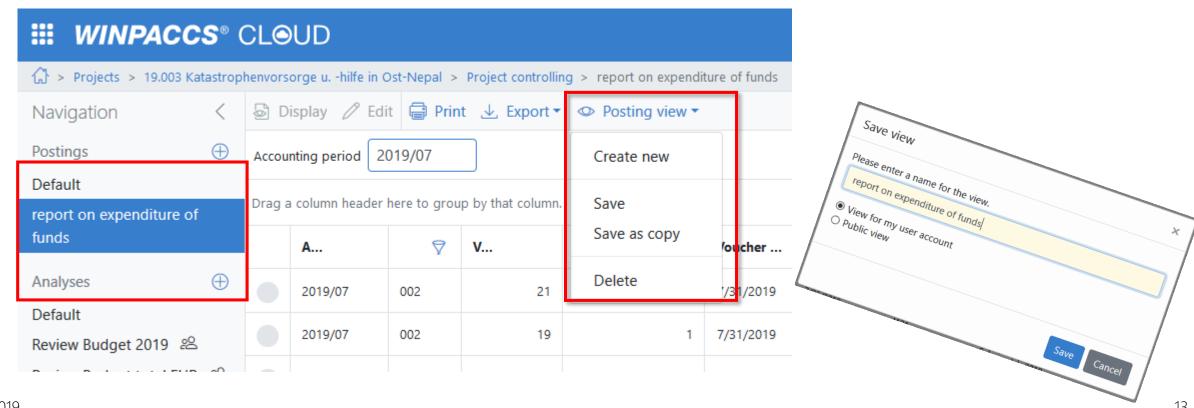
Posting overview

All cost and income postings posted in this project are displayed in a table. Numerous functions for customising the table are available.



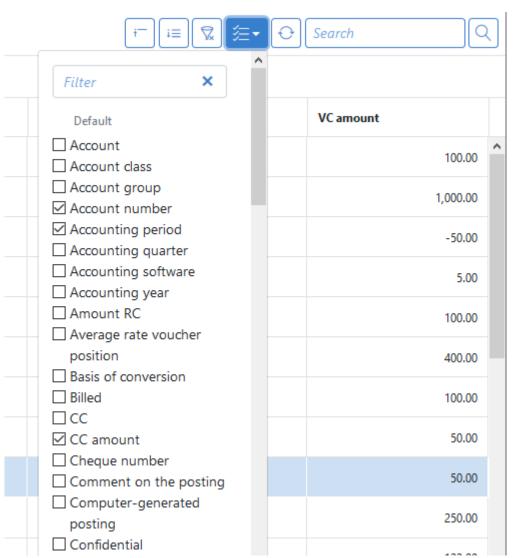
Selecting views

You can create your own views in the navigation area and share them with other users.



Selecting columns

There are various table columns available to configure your own view.



Columns available in Posting overview

- Project number
- Project
- Journal number
- Journal
- Voucher number
- Voucher position
- Posting number
- Accounting period
- Voucher date
- Transaction category
- Transaction type
- Recipient / Depositor
- Partner number
- Partners
- Posting text

- Debit account
- Debit sub-account
- Credit account
- Credit sub-account
- Account
- Amount D/C
- VC amount
- VC
- CC amount
- CC
- Entry number
- Comment on the posting text
- Posting date
- Internal voucher

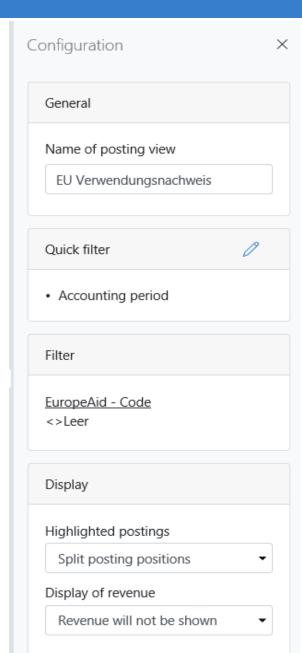
- Funding
- External project number
- External project
- External funding
- Cost centre number
- Cost centre
- {Budget structures 1 6}
- Quantity
- Unit of quantity
- External budget line
- Average rate posting
- Average rate posting position
- Cheque number
- Order number
- Personnel number

- Contract number
- External invoice number
- Internal invoice number
- Reference number
- Entered by
- Accountant
- Voucher scan
- Posting status
- Computer-generated posting
- Reversed posting
- Reposted
- Country
- Entry system
- Billed
- Voucher type

- Voucher category
- {Cost category groups}
- Reporting currency scheme
- Reporting period
- RC
- Amount RC
- Exchange rate RC
- Posting cost centre
- External period
- External voucher number
- External voucher position

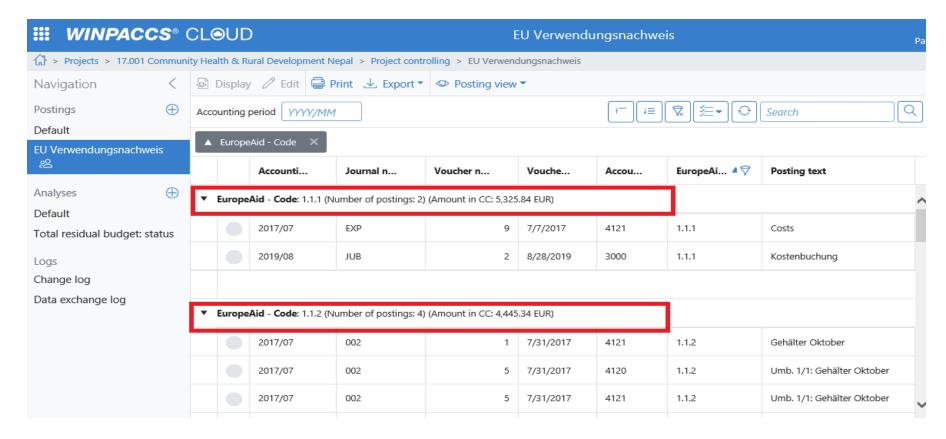
Configuration of the posting overview

Individual settings, such as adding quick filters or highlighting postings, can be made in the configuration area.



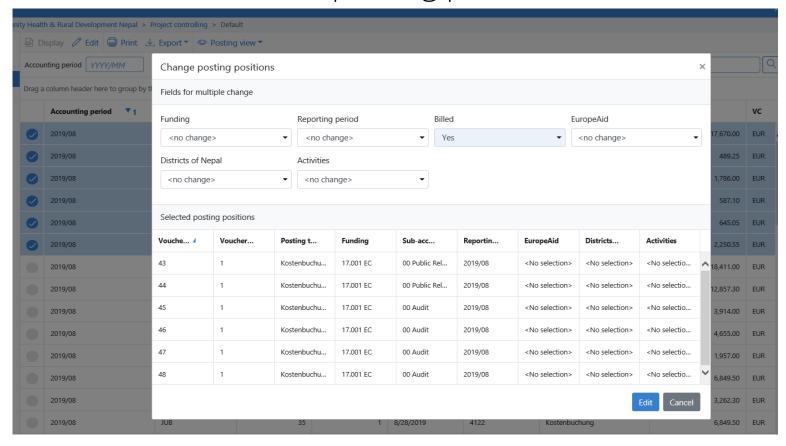
Grouping with totals

For groupings, the totals for each group are displayed in all currencies.



Multiple selection

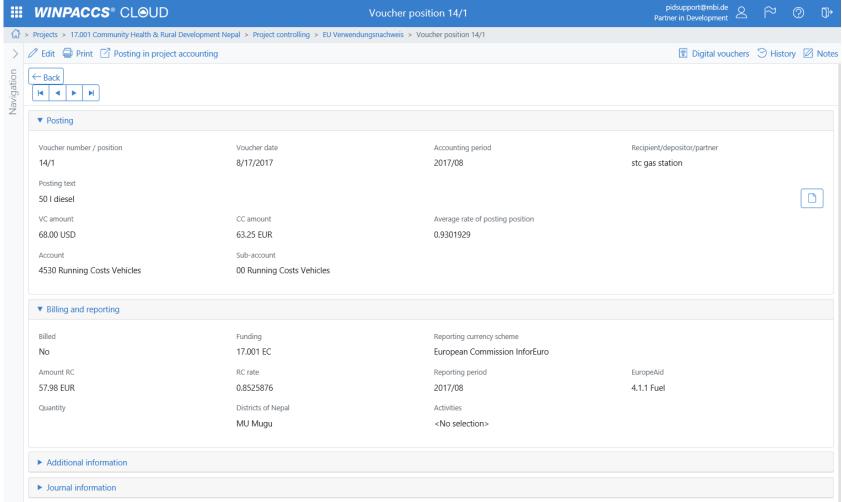
Multiple selection allows several posting positions to be edited simultaneously.



Individual postings

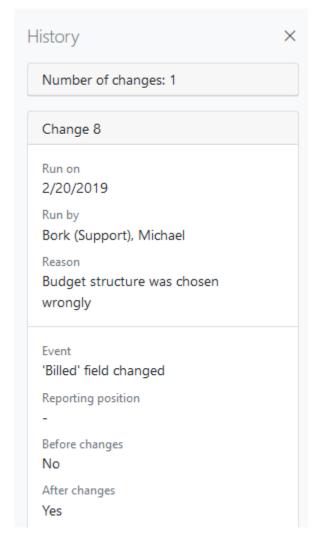
Posting position view

A posting position is displayed clearly.



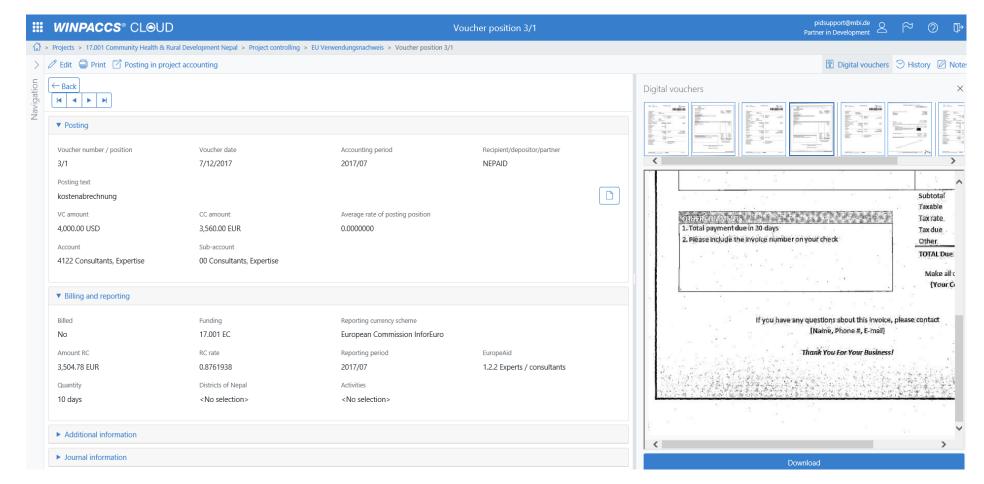
Documenting changes

All changes to a posting position are logged in detail in the history.



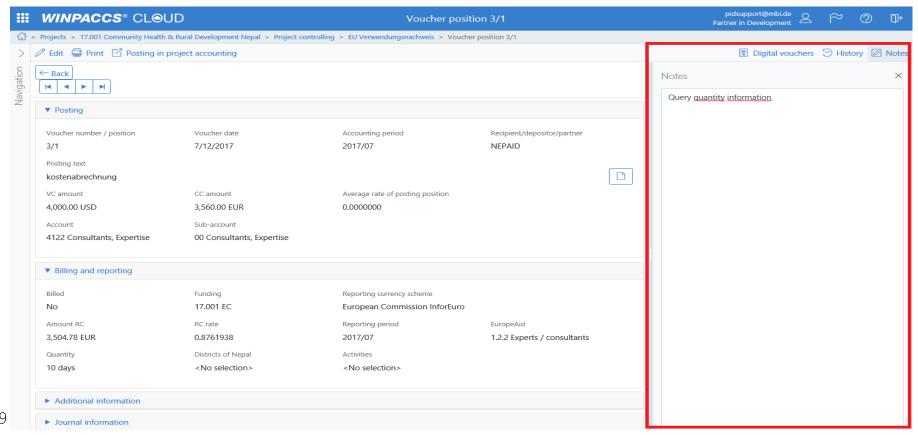
Posting position with a digital voucher

If a digital voucher exists for the posting position, it can be displayed.



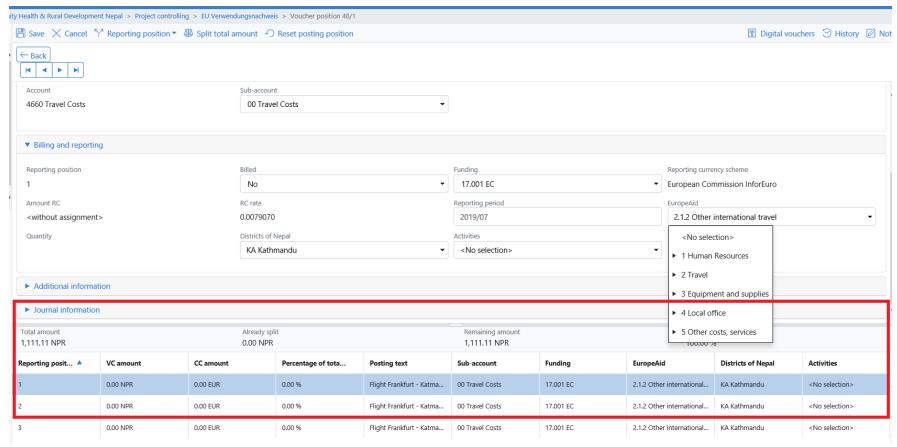
Posting position with comments

Comments can be entered for each posting position.



Splitting a posting

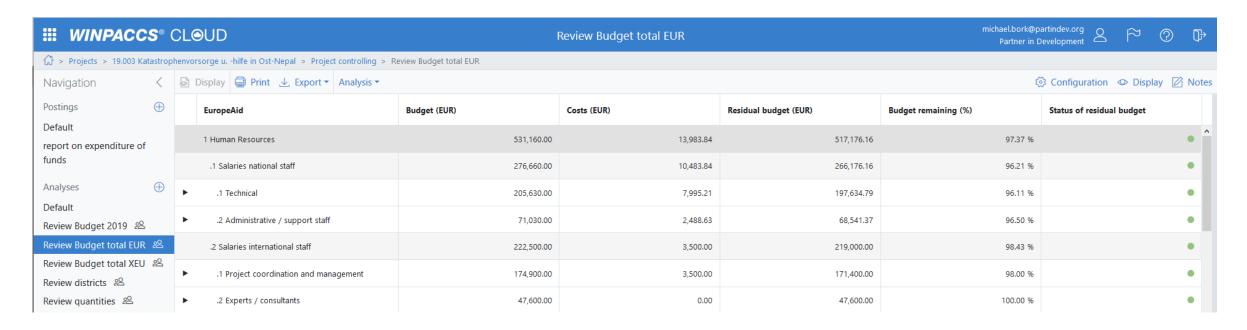
A posting position can be split, for example, between several budget lines.



Analyses section

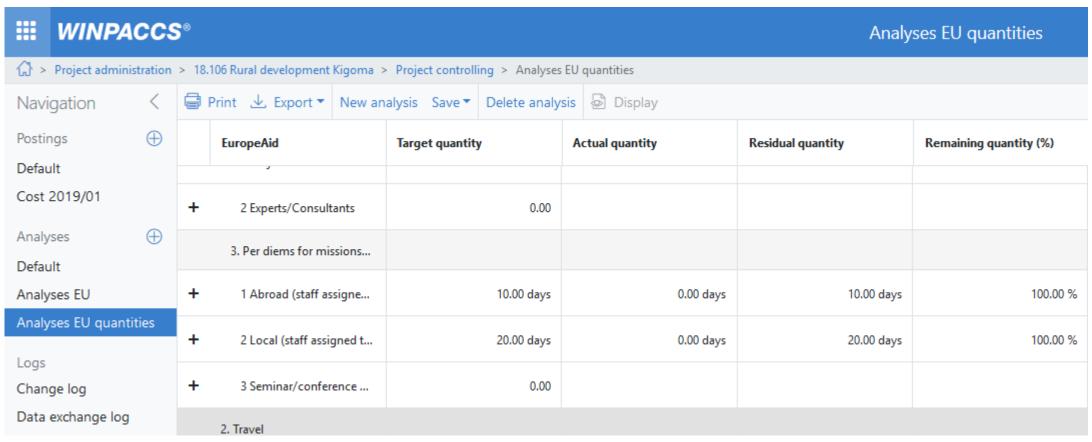
Various analyses

You can create analyses using cost categories, budget structures, or cost category groups.



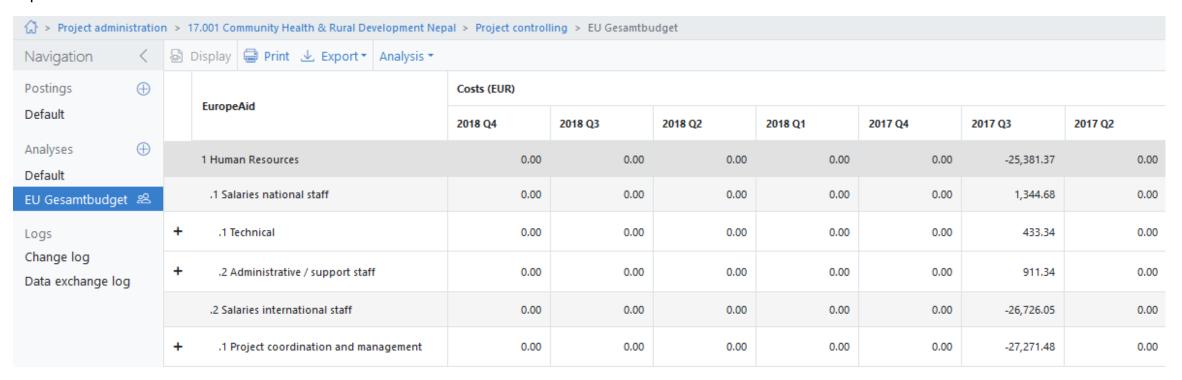
Budget lines with quantities

Analyses can be created with quantity columns.



Breakdown of table columns

Table columns can be broken down according to different criteria, e.g. by quarter.

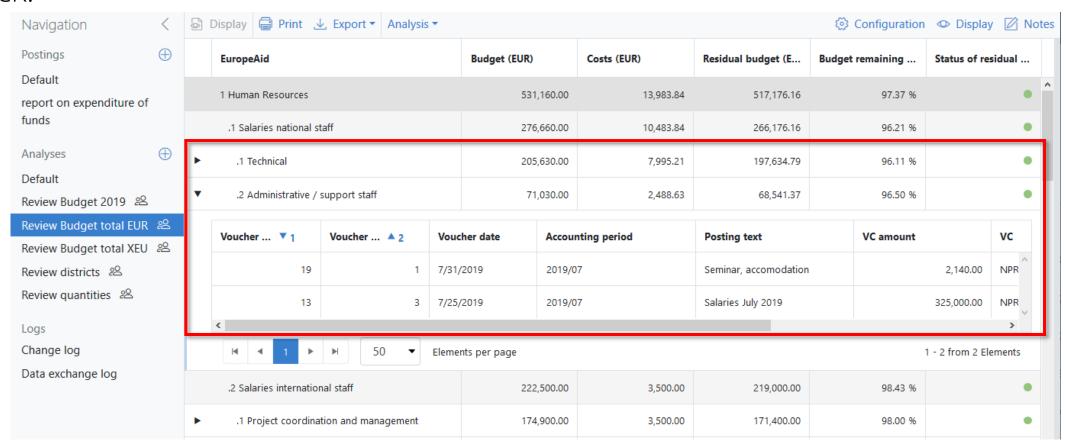


Fields available for breakdown by

- Year,
- Quarter,
- Accounting periods,
- Journal classes (e.g. Project accounting, Partner accounting and Company accounting).

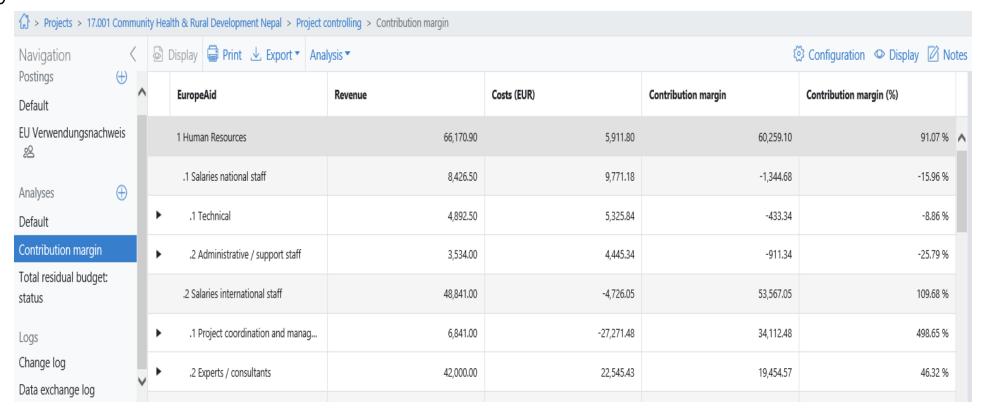
Assigned posting positions

The posting positions assigned to a budget line can be displayed by a mouse click.



Margin costing

If revenue is imported from Company accounting, the *Contribution margin* analysis is also available.



05.11.2019

31

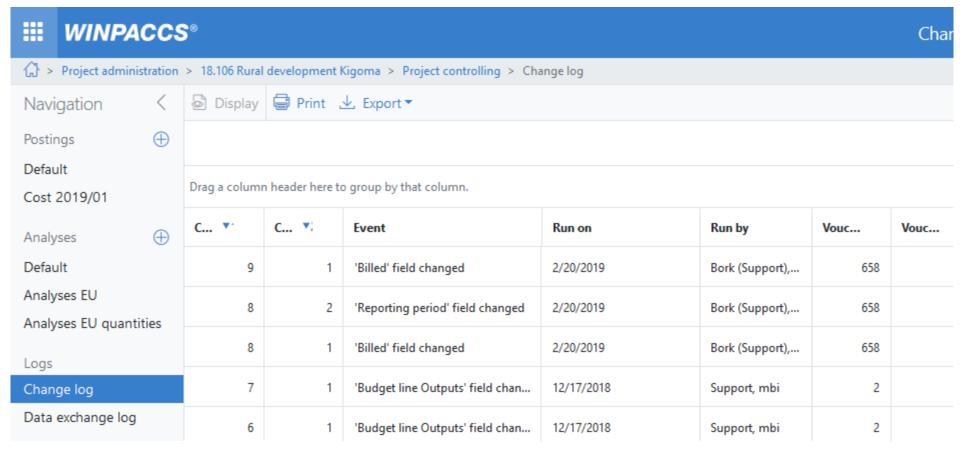
Logs section

Change log

All changes to the posting positions are logged in one place.

- Which field was changed?
- Who changed this posting position?
- When was it changed?
- Why was it changed (optional)?
- Options for filtering and sorting

Overview of Change log



Any questions?